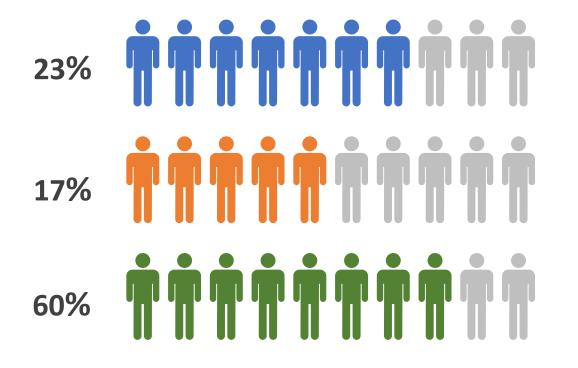
TEXTILE&LEATHER INDUSTRY

OF UKRAINE

COOPERATION POTENTIAL



USUAL number of staff





Manufacture of leather and footwear

339 companies **30 500** staff members



Textile production

510 companies **23 100** staff members



Manufacture of wearing apparel

1669 companies79 900 staff members

Monitoring data Ukrlegprom

WAR period



Staff reduction of about 25%

UFTER war



Increase the number of staff by 2 times

MAIN PRODUCT ITEMS OF UKRAINIAN EXPORTS '2022

Textile clothing 30,2%

Home textile, other finished textiles
14.8%



Knitted clothing 12.8%

1.8%

Carpets and rugs

Non-woven materials, rope products

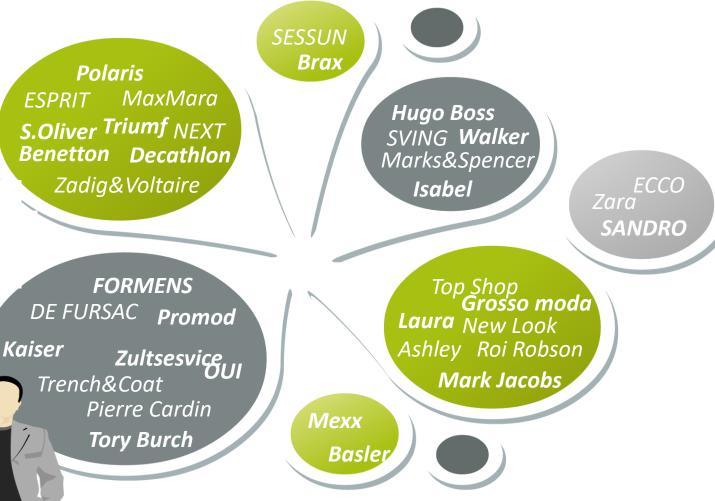
8.7%

Raw leather and

leather products

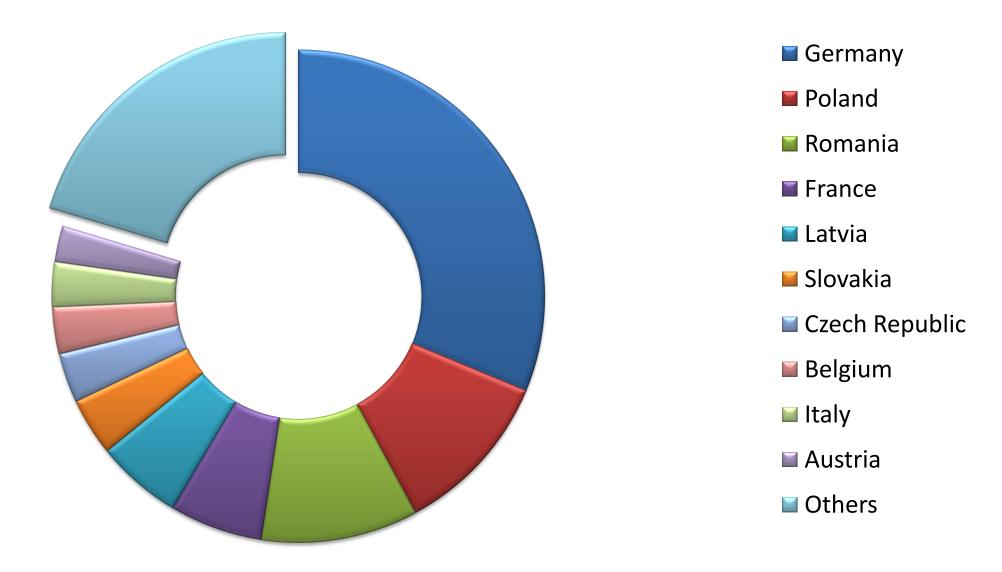
5.8%

M **Private Label contracts** Α with Ukrainian companies D 40% of the products are exported, 85% of exports are directed to Europe N successful joint ventures with Denmark, Germany, the U Netherlands, Italy, Austria, Poland, the United Kingdom, Slovakia and other countries R Profitable logistics and highquality execution of orders N



UA Export 2021 - \$1,22 bln (113,2%), export to EU ~ \$1 bln (109,3% to 2020) UA Export 2022 - \$0,95 bln (78% to 2021)

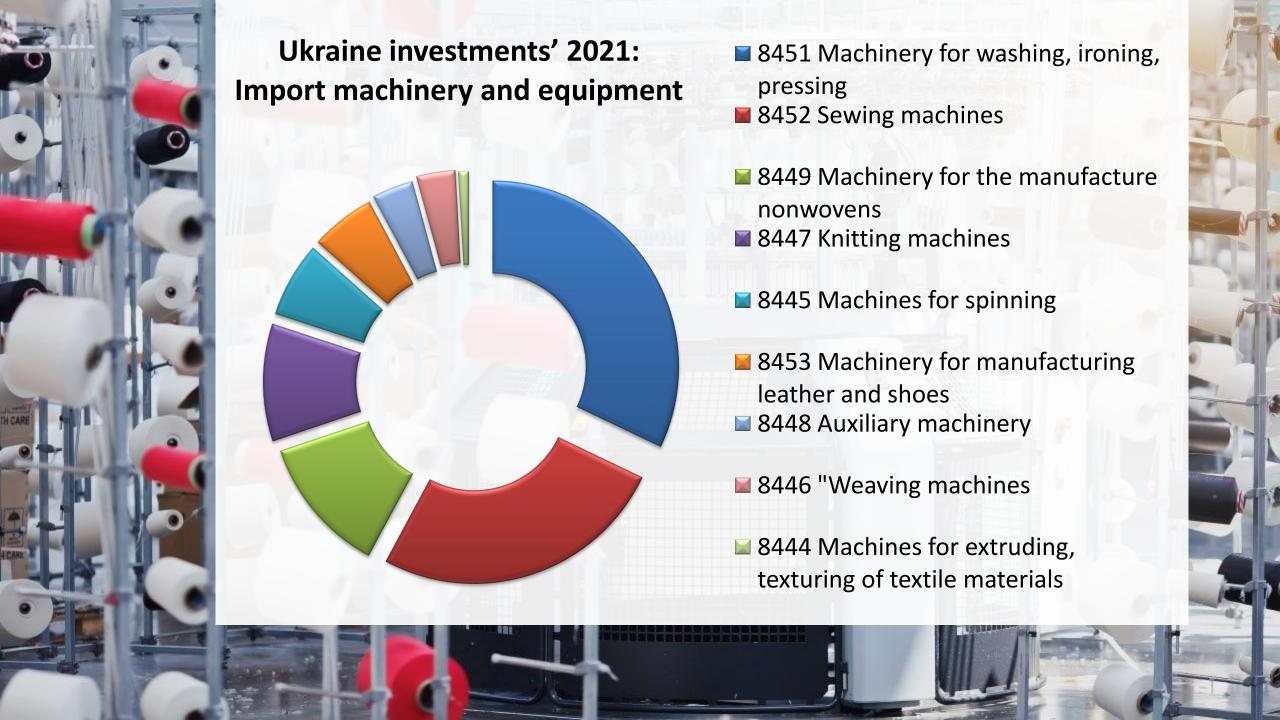
62 Articles of textile apparel and clothing accessories, not knitted or crocheted



#UKRLEGPROM: Fashion&Production







Japanese machines in Ukraine in 2018-2022

